

Life history of a basal bird: morphometrics of the Early Cretaceous *Confuciusornis*

Luis M Chiappe, Jesús Marugán-Lobón, Shu'an Ji and Zhonghe Zhou

Biol. Lett. 2008 **4**, 719-723 doi: 10.1098/rsbl.2008.0409

Supplementary data	"Data Supplement" http://rsbl.royalsocietypublishing.org/content/suppl/2009/04/03/4.6.719.DC1.html				
References	This article cites 17 articles, 4 of which can be accessed free http://rsbl.royalsocietypublishing.org/content/4/6/719.full.html#ref-list-1				
	Article cited in: http://rsbl.royalsocietypublishing.org/content/4/6/719.full.html#related-urls				
Subject collections	Articles on similar topics can be found in the following collections evolution (514 articles) taxonomy and systematics (59 articles)				
Email alerting service	Receive free email alerts when new articles cite this article - sign up in the box at the top right-hand corner of the article or click here				

To subscribe to Biol. Lett. go to: http://rsbl.royalsocietypublishing.org/subscriptions



Biol. Lett. (2008) 4, 719–723 doi:10.1098/rsbl.2008.0409 Published online 30 September 2008

Life history of a basal bird: morphometrics of the Early Cretaceous *Confuciusornis*

Luis M. Chiappe^{1,*}, Jesús Marugán-Lobón², Shu'an Ji³ and Zhonghe Zhou⁴

¹Natural History Museum of Los Angeles County,
900 Exposition Boulevard, Los Angeles, CA 90007, USA
²Departamento Biología, Facultad de Ciencias,
Universidad Autonóma, Cantoblanco, 28049 Madrid, Spain
³Chinese Academy of Geological Sciences, Beijing 100037, China
⁴Institute of Vertebrate Paleontology and Paleoanthropology,

PO Box 643, 100044 Beijing, China

*Author for correspondence (chiappe@nhm.org).

Confuciusornis sanctus stands out among the remarkable diversity of Mesozoic birds recently unearthed from China. Not only is this primitive beaked pygostylian (birds with abbreviated caudal vertebrae fused into a pygostyle) much more abundant than other avian taxa of this age but differences in plumage between specimens-some having a pair of long stiff tail feathers-have been interpreted as evidence for the earliest example of sexual dimorphism in birds. We report the results of a multivariate morphometric study involving measurements of more than 100 skeletons of C. sanctus. Our analyses do not show any correlation between size distribution and the presence or absence of blade-like rectrices (tail feathers), thus implying, that if these feathers are sexual characters, they are not correlated with sexual size dimorphism. Our results also provide insights into the taxonomy and life history of confuciusornithids, suggesting that these birds may have retained ancestral dinosaurian growth patterns characterized by a midlife exponential growth stage.

Keywords: birds; Cretaceous; morphometrics; sexual dimorphism; China

1. INTRODUCTION

Species-level multivariate analyses of morphometric datasets have proven useful for assessing the degree of sexual dimorphism and other life-history phenomena in both extinct and extant organisms (Dodson 1976; Chapman *et al.* 1981; Houck *et al.* 1990; Ranta *et al.* 1994). Among Mesozoic dinosaurs (including birds) these investigations have been rare and, given the paucity of available data, limited to samples of fewer than 25 specimens (Dodson 1976; Chapman *et al.* 1990; Weishampel & Chapman 1990; Currie 2003). In the last decade, hundreds of specimens of the basal pygostylian bird *Confuciusornis sanctus* have been collected from the Early Cretaceous (*ca* 125–120 Myr ago) of northeastern China (Zhou & Zhang 2007). The presence of a pair of very long,

Electronic supplementary material is available at http://dx.doi.org/ 10.1098/rsbl.2008.0409 or via http://journals.royalsociety.org.

blade-like rectrices in some of these specimens (Chiappe et al. 1999) has been consistently interpreted as the earliest evidence of sexual dimorphism in birds (Feduccia 1996; Hou et al. 1996; figure 1). Furthermore, specimens with these feathers have been interpreted as males that died during lekking (Feduccia 1996; Hou et al. 1996), a mating system involving a reunion of males for the purpose of competitive display. Although most specimens of C. sanctus are kept privately and are unavailable for research, we were able to measure 106 specimens housed in public institutions, thus amassing the largest collection of metric data for any Mesozoic dinosaur species to date. Here, we use our metric dataset to determine whether the interpretation of the blade-like rectrices of C. sanctus as a sexually dimorphic characteristic is consistent with the presence of sexual size dimorphism.

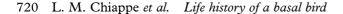
2. MATERIAL AND METHODS

We measured the maximum lengths of five limb bones (humerus, ulna, radius, femur and tibiotarsus) in a sample of n=106C. sanctus, in which the largest specimen is nearly twice the size of the smallest (see electronic supplementary material). When possible, we obtained data from the left and right elements, and then used the log-transformed mean values. Morphometric data were analysed using multivariate exploratory techniques with SPSS software (SPSS Inc. 2005 SPSS v. 14.0.1 for Windows 2005). We conducted a principal component analysis (PCA) based on the variance-covariance matrix for detecting size variability and possible allometric deviations (Jolicoeur & Mosimann 1960; Gould 1966). We also performed a discriminant function analysis (DFA) for testing the probability of assigning a gender (based on presence/ absence of blade-like rectrices) by means of a classification function (Chapman et al. 1981). In addition, we fitted lines between pairs of different bone data using a reduced major axis (RMA) method (a Model II regression that minimizes the residuals in the x and ydirections) in PAST software (Hammer & Harper 2006).

3. RESULTS

Sample sizes for PCA and DFA decreased to n=59(with blade-like rectrices, 39; without blade-like rectrices, 12; uncertain, 8) by pairwise deletion of specimens with missing data (43.5% of the total sample carries missing data). The PCA shows that its first component (PC1) accounts for most covariation among variables and the variability within the sample (95.76% of explained variance; figure 2a); all variables on this component have high positive and nearly identical loadings (table 1). The second component (PC2) explains little variance (1.84%) and it receives positive and negative loadings from the hindlimb (i.e. femur and tibia) and forelimb (i.e. humerus, radius and ulna; figure 2a). Because PC1 and PC2 account for nearly all of the explained variance within the sample (97.6%), the remaining PCA components may concentrate minimal morphological information and therefore are excluded from the present discussion.

The high positive and nearly identical loadings of the first component of the PCA suggest that the entire sample represents a growth series in which the measured bones have nearly isometric scaling. Further support for this conclusion is provided by the major axes of the bivariate scatters (figure 2b; table 1), whose slopes are not significantly different from one. The statistical analysis also reveals no significant differences in the means of bone lengths between specimens with and without blade-like rectrices (ANOVAs; table 1), which explains why the first classification function of the DFA is incapable of



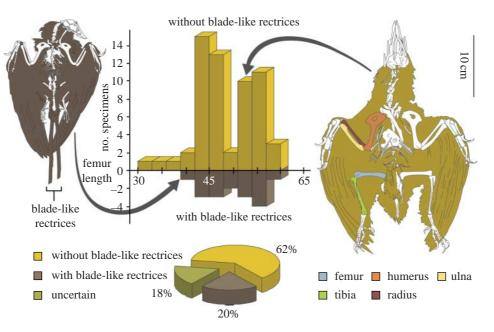


Figure 1. Size distribution (histogram) based on femoral lengths of the analysed specimens of *C. sanctus* with and without blade-like rectrices (scaled left and right skeletons, respectively). The pie chart shows the proportion of specimens in the sample with or without blade-like rectrices and those for which the presence/absence of these feathers is uncertain. Colour coding on the right-hand side skeleton indicates the five bones measured in this study. Note that the percentage of specimens with a pair of blade-like tail feathers (20%) detected in this study is more than twice the ratio previously reported (Martin *et al.* 1998).

Table 1. RMAs for the linear relationship between the log-transformed variables shown in figure 2 (*fem*, femur; *hum*, humerus; *rad*, radius; *tib*, tibiotarsus). (*Changchengornis hengdaoziensis* and *C. dui* were not included in the model. All correlation coefficients (*r*) are statistically significant (p < 0.01). Each confidence interval was bootstrapped to the sample size of each case. Levene tests (at p < 0.05) support homocedasticity in the measured variables, and one-way ANOVAs are not statistically significant (p < 0.05). Thus the means of any of the bone lengths are equivalent between specimens with and without caudal rectrices. PCA columns show the loadings (correlation, or *r*) between each measured variable and the first and second factors of the analysis: note the drop down in amount of explained variance between first and second PCs.)

vars.	п	slope (a)	intercept (b)	err. a	err. b	95% int. <i>a</i>	95% int. <i>b</i>	r
log fem – log hum	83	1.0694	-0.0414	0.0392	0.0660	0.9904; 1.172	-0.2171; 0.0860	0.94
log fem – log rad	71	1.0418	-0.0841	0.0462	0.0780	0.9474; 1.153	-0.2734; 0.0760	0.92
log fem – log ulna	74	1.0688	-0.1084	0.0442	0.0747	0.9609; 1.204	-0.3195; 0.0720	0.93
log fem-log tib	83	1.0352	0.0122	0.0273	0.0460	0.9854; 1.086	-0.0735; 0.0964	0.97
ANOVA				PC	А			
F	sig. (<i>p</i>	< 0.05)				PC1	PC2	
0.479	0.621		log fem	r =		0.9717	0.1915	
1.013	0.367		log hum	r =		0.9810	-0.0518	
0.442	0.644		log uln	r =		0.9825	-0.1389	
1.337	0.268		log rad	r =		0.9790	-0.1079	
1.12	0.331		log tib	r =		0.9769	0.1625	
			-	% (expl. varianc	e 95.76	1.839	

associating the presence or absence of these rectrices with any combination of variables (Wilks $\lambda = 0.962$, $\chi_5^2 = 1.815$, p = 0.874).

4. DISCUSSION

The PCA and the bivariate scatters show a bimodal size distribution (figure 2) whose meaning is not easily explainable. Such a distribution can be hypothesized to be the result of (i) the presence in our sample of an undetected species closely related to *C. sanctus* or (ii) sexual size dimorphism within *C. sanctus*, (iii) an attritional death assemblage of *C. sanctus* specimens or (iv) important differences in growth rates during the life history of *C. sanctus*. Given that the bivariate plots point at an isometrically scaled growth series (table 1) and that there are no morphologies discriminating between the two size classes, if the bimodal distribution signals the existence of a previously undetected close relative of *C. sanctus* (hypothesis (i)), such a differently

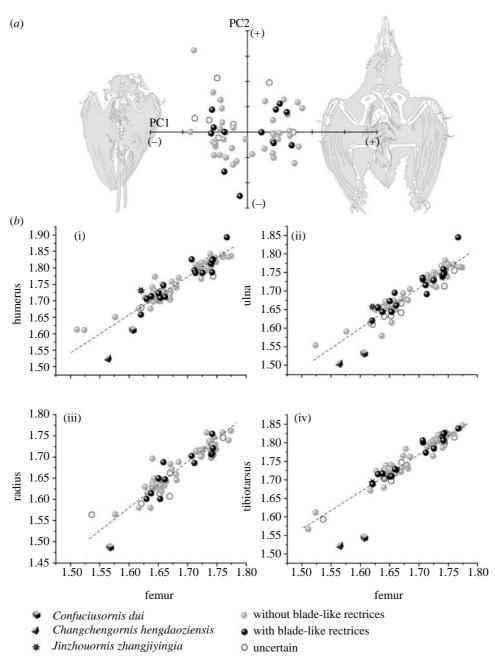


Figure 2. (a) Ordination plot of PCA (see electronic supplementary material for measurements). The scaled silhouettes highlight how the majority of the variation (PC1) is expressed as size differences. There are two separated clusters of size distribution; specimens with blade-like tail feathers are included in the two size classes. The large and homogeneous spread of specimens with these feathers in PC2 reveals no differences in the proportions of the limb bones. The presence/absence of blade-like rectrices was determined by direct observation (see electronic supplementary material) and these conditions were not included in the PCA as variables. (b(i)-(iv)) Bivariate lines of the length of the humerus, ulna, radius, and tibia against the length of the femur of C. sanctus (see electronic supplementary material for measurements and table 1 for equations). In addition to the 106 measured specimens of C. sanctus we also incorporated in our data the holotypes of the confuciusornithids Jinzhouornis zhangjiyingia (Hou et al. 2002), C. dui (Hou et al. 1999) and Changchengornis hengdaoziensis (Ji et al. 1999). Our examination of the holotype and only known specimen of J. zhangjiyingia failed to reveal diagnostic morphologies, and given that this specimen plots near the estimated mean values of C. sanctus we consider J. zhangjiyingia as a junior synonym of the latter. An alleged relative of J. zhangjiyingia, Jinzhouornis yixianensis (Hou et al. 2002), is also considered to be a junior synonym of C. sanctus (see electronic supplementary material), although the very incomplete nature of the only known specimen of *J. yixianensis* prevented us from including it in the morphometric analyses. Unlike *J. zhangjiyingia*, the small C. dui and C. hengdaoziensis are outliers for the estimated linear regressions of C. sanctus, a result that together with the existence of diagnostic characters (Hou et al. 1999; Ji et al. 1999) lends support to the validity of these taxa.

sized sympatric species would be indeterminable by means of both qualitative and quantitative (distancebased) morphological characters. The bimodal size distribution may reflect the existence of sexual dimorphism (hypothesis (ii)). If that were to be the case, however, the fact that the morphometric analyses do not result in a statistically significant correlation between size classes and the presence/absence of bladelike rectrices indicates that such dimorphism would be oddly uncorrelated with the most apparent sexual trait. These results cannot refute the hypothesis that specimens of *C. sanctus* with blade-like rectrices represent lekking males (Feduccia 1996; Hou *et al.* 1996); however, they again highlight the lack of evidence supporting this hypothesis. Further insights into the nature of the resulting bimodality may come from more sensitive geometric morphometric techniques examining potential shape-based differences and fine-tuned morphometric approaches assessing proportional differences in additional skeletal elements (Chapman *et al.* 1997).

The bimodal size distribution of our data could also be posited as the result of taphonomic bias due to normal attritional mortality (hypothesis (iii)), namely, a fossil assemblage composed by the gradual accumulation of juveniles (due to their expected high mortality rate) and senescent individuals (Voorhies 1969). However, the death assemblages of the Jehol Biota are most frequently assumed to be the result of catastrophic events (Chang *et al.* 2003), and consequently they would not reflect the attritional pattern required to support this alternative.

Given that the analysis supports the inclusion of all specimens (except the two outlier taxa: Confuciusornis dui and Changchengornis hengdaoziensis; see figure 2b) within a growth series, the bimodal size distribution can also be interpreted as evidence of a growth pattern characterized by multi-year sigmoidal growth curve (hypothesis (iv)) similar to those of non-avian dinosaurs (Erickson et al. 2001). This explanation conflicts with recent histological interpretations that have reconstructed the growth pattern of C. sanctus as similar to those of its modern counterparts, with an estimated growth period shorter than five months (De Ricglès et al. 2003). However, the latter interpretation is at odds with the size distribution of our sample, which cannot be explained if growth were limited to such a short period of time. Simply, the likelihood that the dozens of studied specimensvarying greatly in size and lacking morphologies characteristic of early juveniles-sample only a few months of the life history of this early bird is extremely low (Padian et al. 2001; Chiappe 2007). By contrast, our data on C. sanctus is better fitted to a multi-year post hatching life history characterized by a mid-development phase of exponential growth that separates earlier and later phases of slower growth (lag and stationary phases of Erickson et al. 2001). We therefore believe hypothesis (iv) to be the least implausible explanation for the presence of a bimodal size distribution in our sample. Consequently, we interpret that the gap between the size classes of C. sanctus reflects a short exponential growth phase similar to the mid-development stage of the life history of the dinosaurian predecessors of birds (Erickson et al. 2001).

We thank P. Currie, I. Fuentes, A. Goernemann, U. Göhlich, J. Hurum, Ji Q., M. Kölbl-Ebert, P. Manning, G. Mayr, Meng Q., O. Rauhut, M. Solsona, D. Unwin, J. Wagensberg, and R. Winkler for access to material, and S. Abramowicz and K. Johnson for preparing illustrations and editing the manuscript, respectively. We also thank A. Buscalioni, R. Chapman, G. Erickson, F. Rohlf, J. Sanz, and four anonymous referees for comments to the manuscript. Research funded by the National Science Foundation (DEB-0317140) and donations from Lynn and Carl W. Cooper and Judy and Ron Perlstein.

- Chang, M., Chen, P., Wang, Y.-Q. & Wang, Y. 2003 The *Jehol Biota*. Shanghai, China: Shanghai Scientific & Technical Publishers.
- Chapman, R. E., Galton, P. M., Sepkowski Jr, J. J. & Wall, W. P. 1981 A morphometric study of the cranium of the pachycephalosaurid dinosaur *Stegoceras. J. Paleontol.* 55, 608–618.
- Chapman, R. E., Weishampel, D. B., Hunt, G. & Rasskin-Gutman, D. 1997 Sexual dimorphism in dinosaurs. In *Dinofest international* (eds D. L. Wolberg, E. Stump & G. D. Rosenberg), pp. 83–93. Philadelphia, PA: Academy of Natural Sciences.
- Chiappe, L. M. 2007 *Glorified dinosaurs*. New York, NY: Wiley & Sons.
- Chiappe, L. M., Ji, S., Ji, Q. & Norell, M. A. 1999 Anatomy and systematics of the Confuciusornithidae (Aves) from the late Mesozoic of northeastern China. *Bull. Am. Mus. Nat. Hist.* 242, 1–89.
- Currie, P. 2003 Allometric growth in tyrannosaurids (Dinosauria: Theropoda) from the Upper Cretaceous of North America and Asia. *Can. J. Earth Sci.* 40, 651–665. (doi:10. 1139/e02-083)
- De Ricqlès, A. J., Padian, K., Horner, J. R., Alamm, E. T. & Myhrvold, N. 2003 Ostohistology of *Confuciusornis* sanctus (Theropoda: Aves). *J. Vertebr. Paleontol.* 23, 373–386. (doi:10.1671/0272-4634(2003)023[0373:OOC STA]2.0.CO;2)
- Dodson, P. 1976 Quantitative aspects of relative growth and sexual dimorphism in *Protoceratops*. J. Paleontol. 50, 929–940.
- Erickson, G. M., Curry-Rogers, K. & Yerby, S. 2001 Dinosaurian growth patterns and rapid avian growth rates. *Nature* 412, 429–433. (doi:10.1038/35086558)
- Feduccia, A. 1996 *The origin and evolution of birds*. New Haven, CT: Yale University Press.
- Gould, S. J. 1966 Allometry and size in ontogeny and phylogeny. *Biol. Rev.* **41**, 587–670. (doi:10.1111/j.1469-185X.1966.tb01624.x)
- Hammer, Ø. & Harper, D. 2006 Paleontological data analysis. Oxford, UK: Blackwell Publishing.
- Hou, L.-H., Martin, L. D., Zhou, Z. & Feduccia, A. 1996 Early adaptive radiation of birds: evidence from fossils from northeastern China. *Science* 274, 1164–1167. (doi:10.1126/science.274.5290.1164)
- Hou, L.-H., Martin, L. D., Zhou, Z., Feduccia, A. & Zhang, F. 1999 A diapsid skull in a new species of the primitive bird *Confuciusornis*. *Nature* **399**, 679–682. (doi:10.1038/21411)
- Hou, L.-H., Zhou, Z., Zhang, F. & Gu, Y. 2002 Mesozoic birds from western Liaoning in China. Liaoning, China: Liaoning Science and Technology Publishing.
- Houck, M. A., Gauthier, J. A. & Strauss, R. E. 1990 Allometric scaling in the earliest fossil bird, *Archaeopteryx lithographica*. *Science* 247, 195–198. (doi:10.1126/ science.247.4939.195)
- Ji, Q., Chiappe, L. M. & Ji, S. 1999 A new late Mesozoic confuciusornithid from China. J. Vertebr. Paleontol. 19, 1–7.
- Jolicoeur, P. & Mosimann, J. E. 1960 Size and shape variation in the painted turtle: a principal component analysis. *Growth* 24, 339–354.
- Martin, L. D., Zhou, Z., Hou, L. & Feduccia, A. 1998 Confuciusornis sanctus compared to Archaeopteryx lithographica. Naturwissenshaften 85, 286–289. (doi:10.1007/ s001140050501)

- Padian, K., De Ricqlès, A. & Horner, J. R. 2001 Dinosaurian growth rates and bird origins. *Nature* 412, 405–408. (doi:10.1038/35086500)
- Ranta, E., Laurila, A. & Elmberg, J. 1994 Reinventing the wheel: analysis of sexual dimorphism in body size. *Oikos* 70, 313–321. (doi:10.2307/3545768)
- Voorhies, M. R. 1969 Taphonomy and population dynamics of an early Pliocene vertebrate fauna, Knox County, Nebraska. *Contr. Geol. Spec. Paper* 1, 1–69.
- Weishampel, D. B. & Chapman, R. E. 1990 Morphometric study of *Plateosaurus* from Trossingen (Baden-Württemberg, Federal Republic of Germany). In *Dinosaur* systematics: approaches and perspectives (eds K. Carpenter & P. J. Currie), pp. 43–51. Cambridge, UK: Cambridge University Press.
- Zhou, Z.-H. & Zhang, F. 2007 Mesozoic birds of China—a synoptic review. *Front. Biol. China* **2**, 1–14. (doi:10. 1007/s11515-007-0001-y)